#### **ALAMEDA COUNTY**

### Social Services Agency

September 2016 MONTHLY REPORT





#### Our Mission

To promote the economic and social well being of individuals, families, neighborhoods and communities.

Our agency is comprised of over 2,300 individuals working collectively and in partnership with community based organizations to serve the needs of the community.

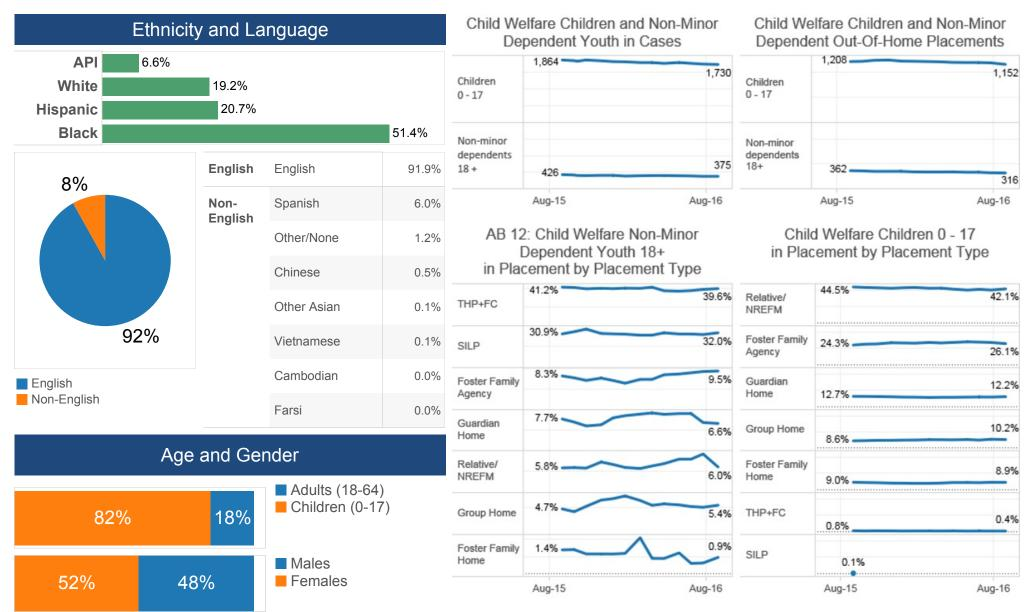






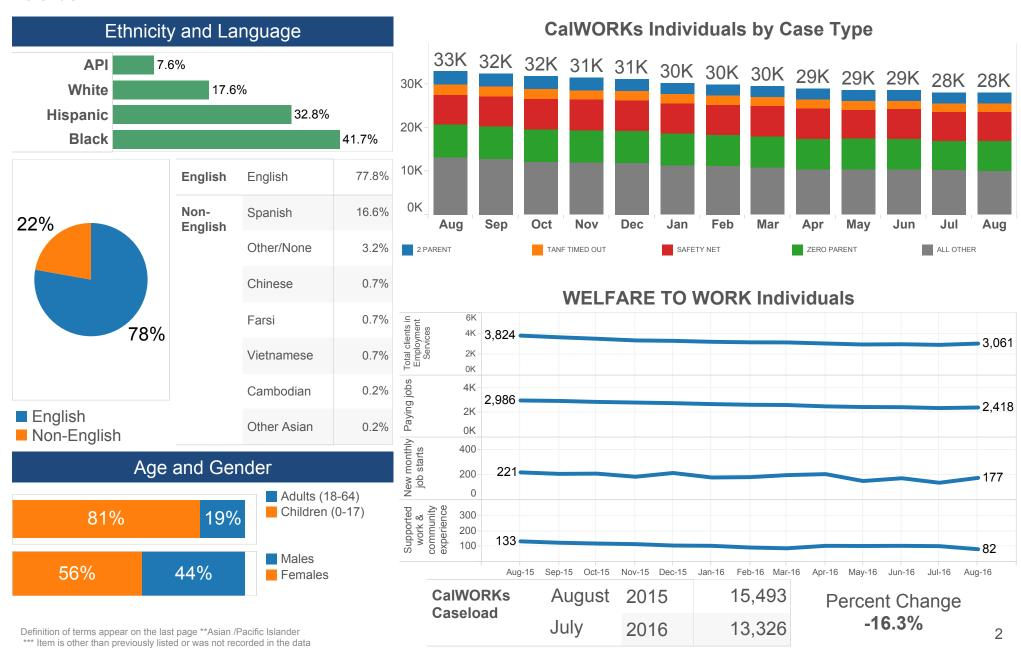
Child Welfare September 2016

Child Welfare (CW) provides services to improve the lives of children and families in Alameda County by serving children and youth who have experienced, or are at risk of experiencing, abuse or neglect.



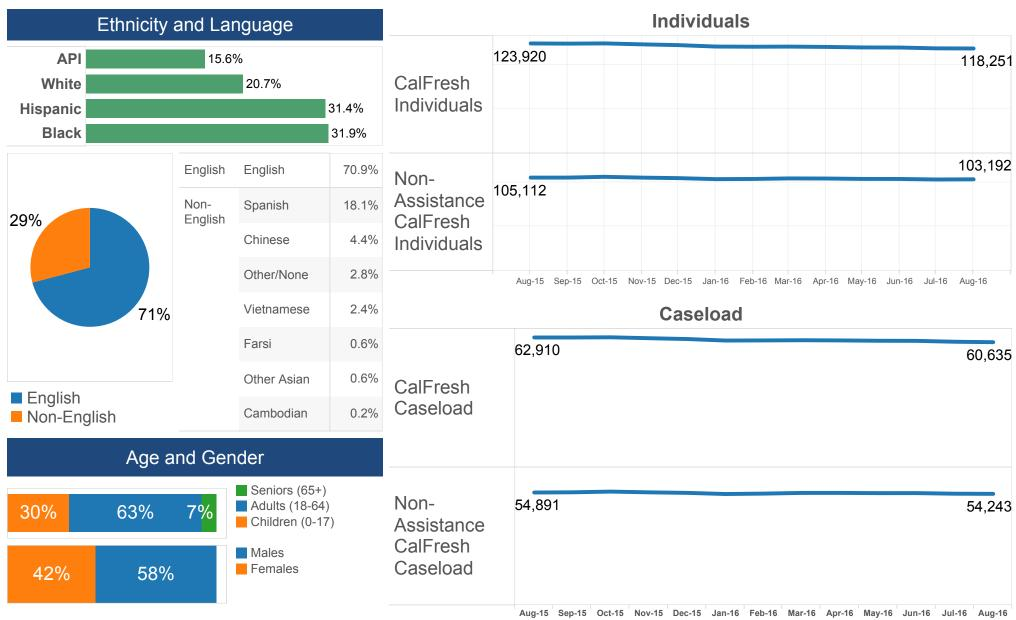
# CalWORKs

The California Work Opportunity and Responsibility to Kids (CalWORKs) Program provides time-limited cash aid, employment and employment support services to eligible adults with children.

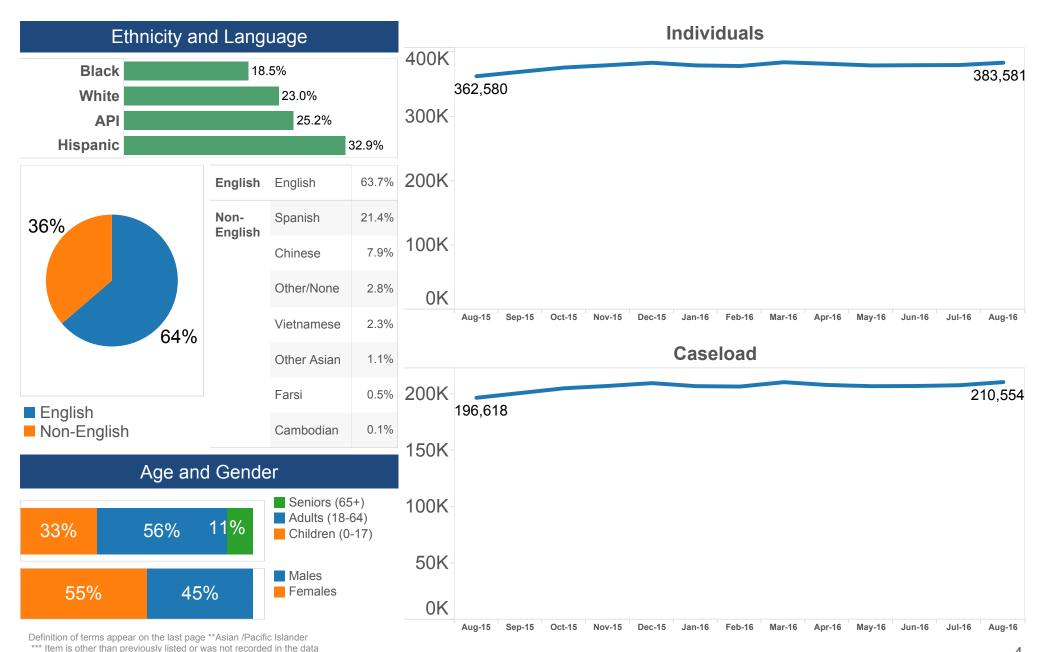


# CalFresh

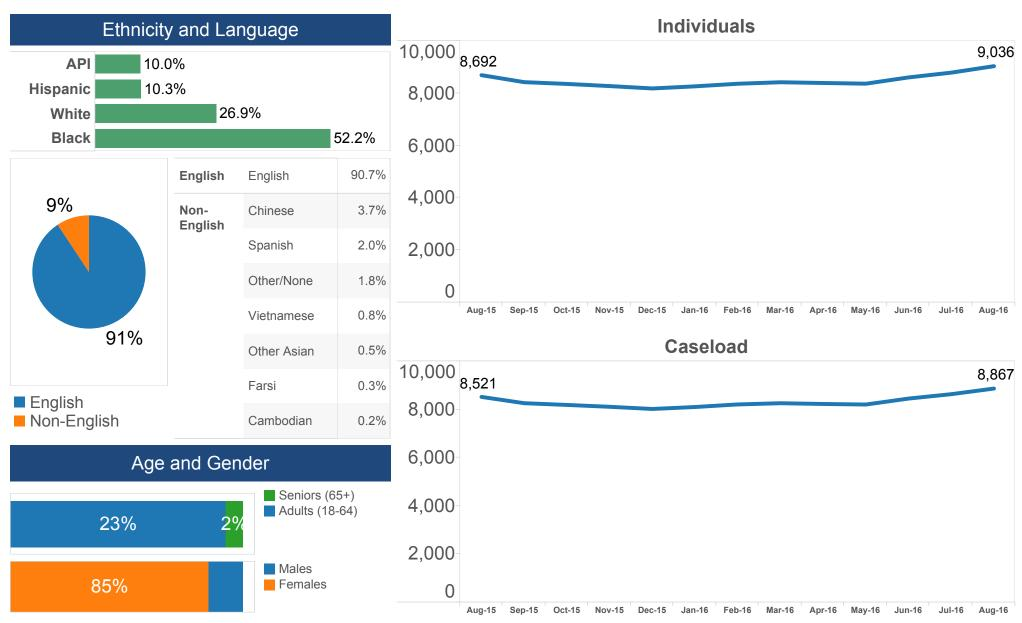
CalFresh (formerly known as Food Stamps) is California's version of the Federal Supplemental Nutrition Assistance Program (SNAP). The CalFresh Program helps to improve the health and well-being of qualified households and individuals by providing them a means to meet their nutritional needs.



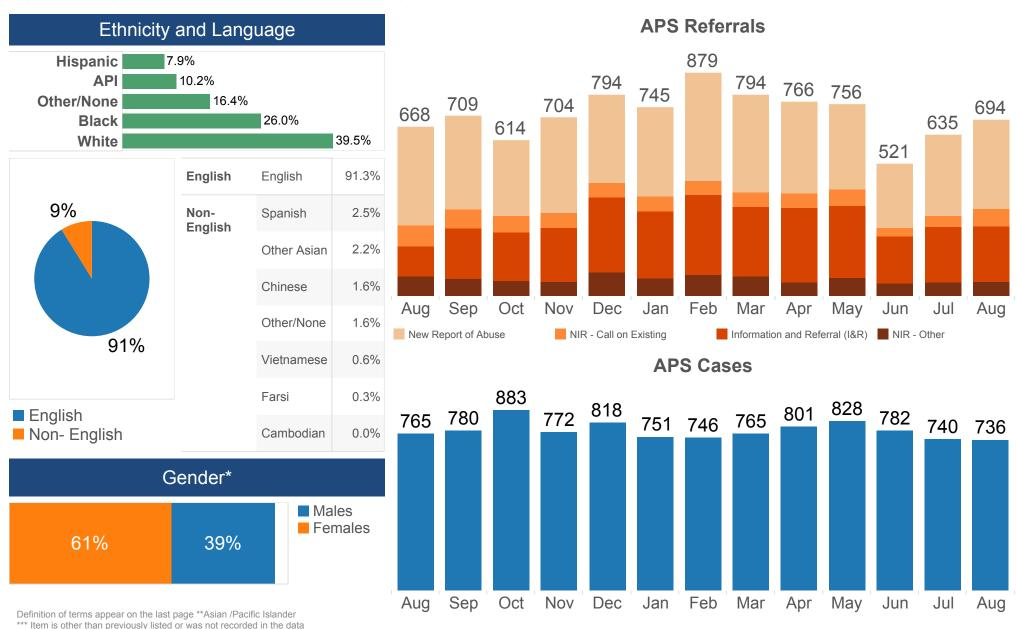
Medi-Cal (MC) provides coverage for comprehensive medical services for low-income children, families, seniors, and persons with disabilities.



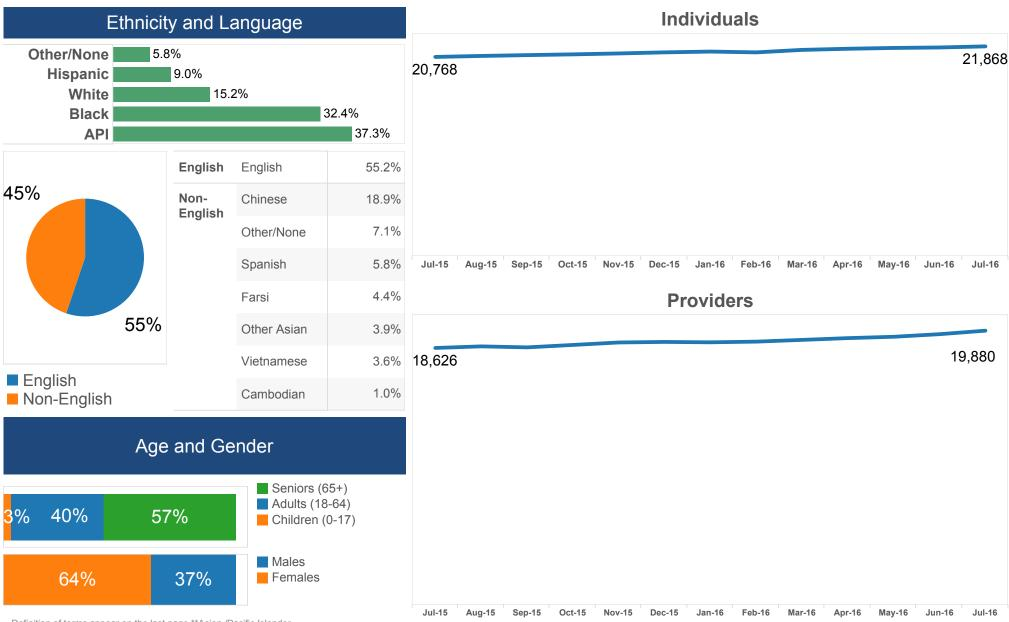
General Assistance (GA) provides cash aid to indigent adults and emancipated minors who are legal residents of Alameda County and who have no other means of support.



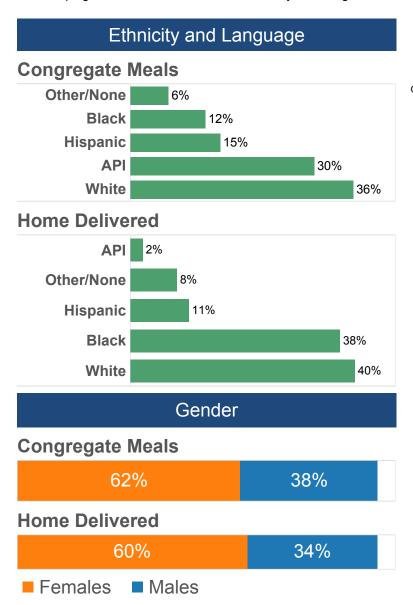
Alameda County Division of Adult Protection (DAP) consists of Adult Protective Services (APS), Office of the Public Guardian-Conservator (PG/PC), and the Public Administrator's Office (PA). Together these programs provide a continuum of services that form a safety net for vulnerable adults.



IHSS provides homecare for the elderly and persons with disabilities to support them in their own homes and communities, rather than placing them in more restrictive and expensive institutional care settings.

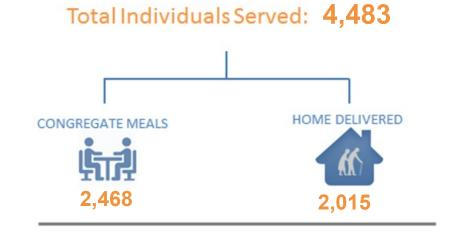


The Alameda County Area Agency on Aging (AAA) prevents isolation, premature institutionalization, abuse, and negative health outcomes for seniors. In partnership with County-based adult services programs and a wide network of community-based organizations, the AAA provides a continuum of care that is both responsive to seniors' needs and flexible in design.



#### **Access to Nutritious Food**

Congregate and Home Delivered Meals provide meals to Alameda County Seniors who cannot prepare or obtain nutritionally adequate meals for themselves. These meals assist clients in maintaining a nutritious diet.





# Demographics by Program - Individuals

September 2016

	Medi-Cal		CalFresh		CalWORKs		IHSS		Gene Assist		Child Welfare			
Total Persons	383,581		118,251		28,169		22,072		9,036		2,093 All Cases		<u>1,468</u> In Care	
Seniors (65+)	42,793	11%	8,211	6.9%	7	0.02%	12,564	57%	176 1.9% -					
Senior Males	17,000	4.4%	3,373	2.9%		0.02%	3,781	17.1%	67	0.7% -				
Senior Females	25,793	6.7%	4,838	4.1%		0.01%	8,783	39.8%	109	1.2% -				
Adults (18-64)	213,773	56%	74,759	63%	5,432	19%	8,742	40%	2,089	23%	375	18%	315	21%
Adult Males	92,891	24.2%	29,426	25%	1,064	3.8%	3,764	17%	1,282	14%	143	6.8%	121	8.2%
Adult Females	120,883	31.5%	45,333	38%	4,368	15.5%	4,978	23%	807	9%	232	11%	194	13%
Children (0-18)	127,015	33%	35,281	30%	22,730	81%	766	3%	6,771	74.93%	1,718	82%	1,153	79%
Child Males	64,440	16.8%	35,281	29.8%	11,353	40.3%	518	2.3%		0.0%	864	41.3%	573	39.1%
Child Females	62,575	16.3%		0.0%	11,377	40.4%	248	1.1%	6,771	74.93%	854	40.8%	579	39.5%
Ethnicity														
API	96,670	25.2%	18,480	15.6%	2,141	7.6%	8,230	37.3%	907	10.0%	139	6.6%	84	5.7%
Black	71,102	18.5%	37,751	31.9%	11,749	41.7%	7,161	32.4%	4,716	52.2%	1,075	51.4%	807	55.0%
Hispanic	126,037	32.9%	37,097	31.4%	9,247	32.8%	1,986	9.0%	932	10.3%	434	20.7%	268	18.3%
Native American	1,107	0.3%	447	0.4%	72	0.3%	56	0.3%	52	0.6%	41	2.0%	31	2.1%
White	88,266	23.0%	24,467	20.7%	4,958	17.6%	3,350	15.2%	2,427	26.9%	402	19.2%	273	18.6%
Other/None	398	0.1%	9	0.01%	2	0.007%	1,289	5.8%	2	0.02%	2	0.10%	5	0.3%
Language														
English	244,404	63.7%	83,878	70.9%	21,912	77.8%	12,176	55.2%	8,194	90.7%	1,924	91.9%	1,373	93.5%
Non-English	139,177	36.3%	8,188	29.1%	6,257	22.2%	9,896	44.8%	842	9.3%	169	8.1%	95	6.5%
Cambodian	557	0.1%	47	0.2%	46	0.2%	222	1.0%	14	0.2%		0%		0.0%
Chinese	30,472	7.9%	1,234	4.4%	193	0.7%	4,164	19%	333	3.7%	10	0.5%	3	0.2%
Farsi	1,882	0.5%	174	0.6%	195	0.7%	980	4.4%	27	0.3%	1	0.0%		0.1%
Spanish	82,251	21.4%	5,100	18.1%	4,683	16.6%	1,283	5.8%	184	2.0%	126	6.0%	75	5.1%
Vietnamese	8,952	2.3%	678	2.4%	187	0.7%	799	3.6%	70	0.8%	3	0.1%		0.0%
Other Asian	4,402	1.1%	170	0.6%	48	0.2%	870	3.9%	49	0.5%	3	0.1%	4	0.3%
Other/None	10,661	2.8%	785	2.8%	905	3.2%	1,578	7.1%	165	1.8%	26	1.2%	12	0.8%

ndividuals by Program and City of Residence										S	eptem	ber 20	16			
		Individuals*			Medi-Cal		CalF resh		CalWORKs		IHSS		General Assistance		Child Welfare	
Location	City Population	% of County	Clients	% of Pop	Clients	% of Pop	Clients	% of Pop	Clients	% of Pop	Clients	% of Pop	Clients	% of Pop	Clients	% of Po
North County	646,269	40.5%	188,381	29.1%	179,410	27.8%	67,111	10.4%	16,997	2.6%	10,668	48.33%	6,103	0.9%	651	0.10%
Oakland	410,603	25.8%	153,366	37.4%	145,881	35.5%	57,988	14.1%	15,151	3.7%	7,071	32.04%	5,363	1.3%	566	0.14%
Berkeley	118,780	7.4%	15,014	12.6%	14,168	11.9%	4,172	3.5%	851	0.7%	2,616	11.85%	508	0.4%	37	0.03%
Alameda	76,638	4.8%	14,007	18.3%	13,582	17.7%	3,565	4.7%	709	0.9%	613	2.78%	166	0.2%	35	0.05%
Albany	18,565	1.2%	2,886	15.5%	2,810	15.1%	537	2.9%	155	0.8%	163	0.74%	10	0.1%	5	0.03%
Piedmont	11,113	0.7%	518	4.7%	502	4.5%	71	0.6%		0.01%	0	0.00%	5	0.04%	0	0.00%
Emeryville	10,570	0.7%	2,590	24.5%	2,467	23.3%	777	7.4%	131	1.2%	204	0.93%	51	0.5%		0.08%
Tri-City	343,499	21.5%	62,618	18.2%	60,854	17.7%	13,247	3.9%	2,649	0.8%	6,254	28.33%	742	0.2%	163	0.05%
Fremont	226,551	14.2%	35,658	15.7%	34,660	15.3%	7,243	3.2%	1,394	0.6%	3,679	16.67%	493	0.2%	93	0.04%
Union City	72,744	4.6%	17,211	23.7%	16,790	23.1%	3,757	5.2%	763	1.0%	2,085	9.44%	149	0.2%	46	0.06%
Newark	44,204	2.8%	9,749	22.1%	9,404	21.3%	2,247	5.1%	492	1.1%	490	2.22%	100	0.2%	24	0.05%
Central Coun	326,170	20.5%	113,172	34.7%	109,301	33.5%	31,275	9.6%	6,883	2.1%	3,679	16.67%	1,847	0.6%	364	0.11%
Hayward	152,889	9.6%	63,344	41.4%	61,125	40.0%	18,431	12.1%	4,307	2.8%	1,594	7.22%	1,214	0.8%	187	0.12%
San Leandro	88,441	5.5%	33,348	37.7%	32,195	36.4%	9,038	10.2%	1,888	2.1%	1,308	5.93%	457	0.5%	112	0.13%
Castro Valley	61,388	3.8%	9,230	15.0%	8,963	14.6%	2,005	3.3%	373	0.6%	409	1.85%	92	0.1%	33	0.05%
San Lorenzo	23,452	1.5%	7,250	30.9%	7,018	29.9%	1,802	7.7%	315	1.3%	368	1.67%	84	0.4%	32	0.14%
Tri-Valley	216,684	13.6%	24,242	11.2%	23,596	10.9%	5,088	2.3%	1,172	0.5%	1,390	6.30%	267	0.1%	91	0.04%
Livermore	85,990	5.4%	12,654	14.7%	12,269	14.3%	3,110	3.6%	756	0.9%	327	1.48%	163	0.2%	57	0.07%
Pleasanton	74,850	4.7%	6,107	8.2%	5,990	8.0%	943	1.3%	191	0.3%	490	2.22%	48	0.1%	15	0.02%
Dublin	55,844	3.5%	5,481	9.8%	5,337	9.6%	1,035	1.9%	224	0.4%	572	2.59%	56	0.1%	19	0.03%
Other	61,947	3.9%	10,536	17.0%	10,415	16.8%	1,523	2.5%	464	0.7%	82	0.4%	77	0.1%	833	1.34%
County Total  % of County	1,594,569	100.0%	399,049	25.0%	383,581	24.1%	118,251	7.4%	28,169	1.8%	22,072	1.38%	9,036	0.6%	2,102	0.13%

Source: California Department of Finance, Demographic Research Unit, California State Census Data, City/County Population Estimates 2015; Alameda County Social Services Agency, CALWIN Data Extract MR0009E, Geographic Information and Census Tract Extract

<sup>\*</sup> These are individuals receiving aid from one or more county programs, listed by city of residence. This total does not include Adult & Aging, or add up to the total of all seven programs because individuals my be enrolled in several programs.

	Child Welfare								
Placement Definitions									
Transitional Housing Program for Non- Minor Dependents in extended foster care	Transitional Housing Program for Non-Minor Dependents in extended foster care								
SILP	Supervised Independent Living Placement								
Guardian Home	Placement with court appointed legal guardian								
Relative/NREFM	Relative / Non Relative Extended Family Member								
Group Home 24-Hour staffed residential and/or treatment facility for foster youth									
Foster Family Agency	An agency that provides foster homes through a network of providers they supervise; licensed through Community Care Licensing								
Foster Family Home	County sponsored foster care home								
	CalWORKs								
Tun Desert Femilies	Comilies with shildren living in the home with two pen dischlad natural or adoptive parents								
Two Parent Families  Non-Needy Caretaker	Families with children living in the home with two non-disabled, natural or adoptive parents  Families with children living in the home whose natural or adoptive parents are ineligible or excluded from receiving assistance.								
TANF Timed-Out	Families with children living in the home whose parents are ineligible for receiving assistance because an adult head-of-household or spouse of a head-of-household has received Federal TANF assistance for a total of 48 cumulative months								
Child Only	Families with children living in the home whose parents are ineligible for receiving assistance								
Total clients in Welfare to Work	All active CalWORKs adults who have been registered into the Welfare to Work (WTW) program. WTW is th mandatory employment and training program for CalWORKs adults. Clients must register for WTW unless exempted for a condition that prevents them from working. Not all registered WTW clients are actively engaged in the program, as they may be scheduled for activities that have not yet begun, between activities, or non-compliant prior to sanction.								
Supported work & community experience	Includes public or private sector employment, under the close supervision of the activity provider, that he provide basic job skills, and can help lead to eventual unsubsidized employment.								
Paying jobs	Includes unsubsidized and subsidized self-employment, public and private sector jobs								
	CalF resh								
Non Assistance CalFresh Individuals	Client receives CalFresh assistance but does not receive a monthly cash grant under the California Work Opportunity and Responsibility to Kids (CalWORKs) program or other state-funded program								
All CalFresh Individuals	All clients receiving CalFresh								
Non Assistance CalFresh Caseloads	A CalFresh case in which none or less than all household members receives public assistance (e.g. cash benefit through CalWORKs).								
All CalFresh Caseloads	All cases receiveing CalFresh								